A NOVEL PROCESS FOR APPLYING METHYLMETHACRYLATES (MMA) TO MULTI-PARTICULATES AT A HIGH SPEED UTILIZING A ROTOR PROCESSOR

SHAWN ENGELS, BRIAN JENSEN, TIMOTHY J. SMITH VECTOR CORPORATION: MARION, IA UNITED STATES

PURPOSE

To develop a novel process for applying methylmethacrylates (MMA) to multi-particulates using a rotor processor.

METHODS

Beads containing 15% acetaminophen by weight were coated in the Granurex GX-40 (Vector Corporation) rotor processor. Five different coating formulations were used in these trials: Eudragit L-100, Eudragit L-100 55, Eudragit NE 40 D, Eudragit EPO, and Eudragit L 30 D 55. Glidants normally required to be suspended in the formulations for processing were omitted. Using a KT-20 (K-Tron) precision powder feeder, the glidants were fed onto the beads during polymer application as required for processability. Batches for L-100, L-100 55, L-30 D 55, and NE-40D were coated to a polymer content of 25% w/w, and batches of EPO were coated to a polymer content of 15% w/w. Following each coating, application efficiencies were calculated, and dissolution testing was completed.

| FORMULATION AND PROCESS CONDITIONS | | | | | | | | | | | |
|------------------------------------|---------|--------------------------------|-------------------------|------------------|-------------------------|--|--|--|--|--|--|
| Polymer | Solvent | Plasticizer Used/ Amount | Rotor Speed (RPM) | Air Temp (°C) | Product Temp (°C) | | | | | | |
| L-100 | Acetone | TEC/10% | 300 | 60 | 34 | | | | | | |
| L-100 55 | Acetone | TEC/10% | 300 | 60 | 34 | | | | | | |
| L 30 D 55 | Aqueous | TEC/10% | 300 | 60 | 26 | | | | | | |
| NE-40 D | Aqueous | None | 300 | 300 40 | | | | | | | |
| EPO | Aqueous | None | 300 | 45 | 29 | | | | | | |

EQUIPMENT



Vector Corporation Granurex GX-40

RESULTS

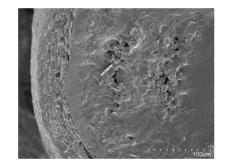
PROCESS DATA

| Polymer (Eudragit) | Polymer in Solution as Applied (%) | Spray Rate (g/min) | Polymer Addition Rate (g/min) | Polymer Solids Applied (g) | Glidant Applied (g) | Airflow, Slit/ Fluid (CFM) | Coating Efficiency (%) | Total Time (min) | Coating Applied (%) |
|-----------------------|--|-----------------------|-------------------------------------|----------------------------------|------------------------|-------------------------------|------------------------------|------------------------|---------------------------|
| L-100 55 | 10 | 75.5 | 7.55 | 666 | 202 | 35/95 | 98.3 | 100 | 25 |
| L-100 | 10 | 78.6 | 7.86 | 666 | 195 | 35/95 | 97.1 | 95 | 25 |
| NE 40 D | 40 | 22.1 | 8.84 | 666 | 244 | 35/95 | 97.5 | 75 | 25 |
| L 30D 55 | 30 | 54.0 | 16.20 | 666 | 139 | 35/95 | 97.8 | 55 | 25 |
| EPO | 10 | 52.0 | 5.20 | 352 | 152 | 35/95 | 96.9 | 75 | 15 |

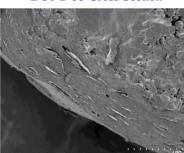
SEM IMAGES

EPO Cross Section

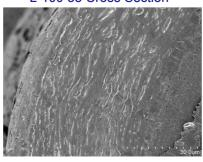
L-100 Cross Section



L-30 D 55 Cross Section

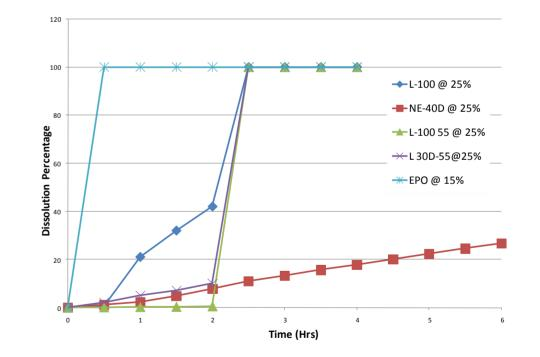


L-100 55 Cross Section



NE 40 D Cross Section

DISSOLUTION PROFILE



CONCLUSIONS

The amount of glidant required for each process as recommended by the manufacturer was reduced by 25-50% by applying it in dry form versus including it in the coating formulation. By eliminating glidant in the coating formulations, any build-up in the solution lines and in the spray gun were eliminated greatly reducing processing issues and cleaning time. Additionally, for the aqueous polymer systems, adding the glidant separately allowed the use of each system at its full strength as supplied by the manufacturer instead of diluting them to a lower polymer level.

